

# **Daily Derivatives & Market Report**

CONTENTS					
Page No.	Particulars				
2	Market Summary				
3	Nifty Futures – Derivatives Snap				
4	Bank Nifty Futures – Derivatives Snap				
5	Activity in Nifty Options				
6	What do Nifty Technical suggest				
7	Derivative Analysis				
8	Disclaimer				

# Index Trend Analysis

Pivot(Daily)	Close	<b>S</b> 2	<b>S</b> 1	Pivot	R1	R2	Daily	Weekly	Monthly
Nifty	10491	10360	10425	10462	10528	10565	Buy	Sell	Sell
Sensex	34142	33712	33927	34047	34263	34383	Buy	Sell	Sell
Nifty Futures	10505	10339	10422	10469	10552	10599	Buy	Sell	Sell
Bank Nifty	25303	24821	25062	25204	25444	25586	Buy	Sell	Sell
CNX IT	12871	12633	12752	12820	12939	13007	Buy	Sell	Sell



#### Market Summary

Domestic Indices	Close	Points	% Chg
SENSEX	34142.2	322.7	1.0
NIFTY	10491.1	108.4	1.0
MIDCAP	16562.0	239.9	1.5
SMLCAP	17996.2	272.5	1.5
BSEFMC	10562.7	85.1	0.8
AUTO	24327.5	162.9	0.7
POWER	2213.7	31.4	1.4
REALTY	2436.3	16.5	0.7
BSE IT	12504.9	93.7	0.8
BANKEX	28535.8	356.6	1.3
OILGAS	15382.5	151.2	1.0
METAL	15327.9	470.0	3.2

Currency Futures	Close	Pre. Pts	% Chg
26-Feb-18 EUR-INR	79.61	79.96	-0.43
26-Feb-18 USD-INR	64.72	65.07	-0.53
26-Feb-18 GBP-INR	90.26	90.33	-0.08
26-Feb-18 JPY-INR	60.57	60.62	-0.09

Advance/ Decline	Adv	Dec	Un Ch.
NSE	1899	831	154
BSE	1194	349	46

FII/DII Capital Mkt*	Buy	Sell	Net
FII	5344	5831	(486)
DII	4241	2727	1514

\*NOTE: - FII AND DII data figure is provisional

#### Market Commentary

Friday turned out to be a remarkable day of trade for Indian equity benchmarks where bulls made come back on Dalal Street, with Sensex recapturing its crucial 34,100 mark, while Nifty end just shy of 10,500 mark. The markets' mood remained up-beat throughout the day and benchmarks fervently gained from strength to strength, as investors continued hunt for fundamentally strong stocks. Key gauges made a gap-up opening as traders took some encouragement with Niti Aayog Vice Chairman Rajiv Kumar's statement that India will emerge as a model for the rest of the world once it completes economic, political and social transitions. He highlighted India's development process, outlined country's experiences since Independence and laid out a future vision for achieving a New India by 2022. Some support also came with private report stating that exports of India-made retail and lifestyle products clocked a 16% growth in 2017, over the same period last year. It further noted that in terms of growth, India has surpassed China which traditionally led from the region, and now stands at number 3.

Positive opening in European counters too aided sentiments as multiple speeches from Fed officials due later today for further insight on inflation and interest rates. Germany's economy expanded as initially estimated in the fourth quarter largely on foreign demand. Asian markets ended mostly in green after US government debt yields fell from multiyear highs reached on Friday, helping ease worries over inflation and higher interest rates.

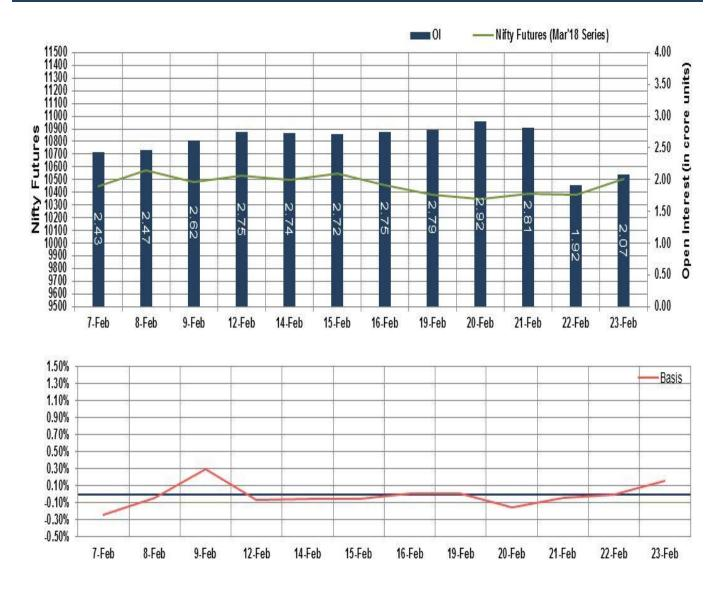
## Market Turnover & FII Derivative Data

Market TO	Current	Previous	Net%
BSE CASH	3980	3472	15
NSE CASH	32328	37005	(13)
NSE FO	410335	1403990	(71)

FII Derivatives	Buy	Sell	Net
Ind. Futures	1731	2425	(694)
Ind. Options	51022	46371	4651
Stk. Futures	9293	8000	1292
Stk. Options	4752	4684	67

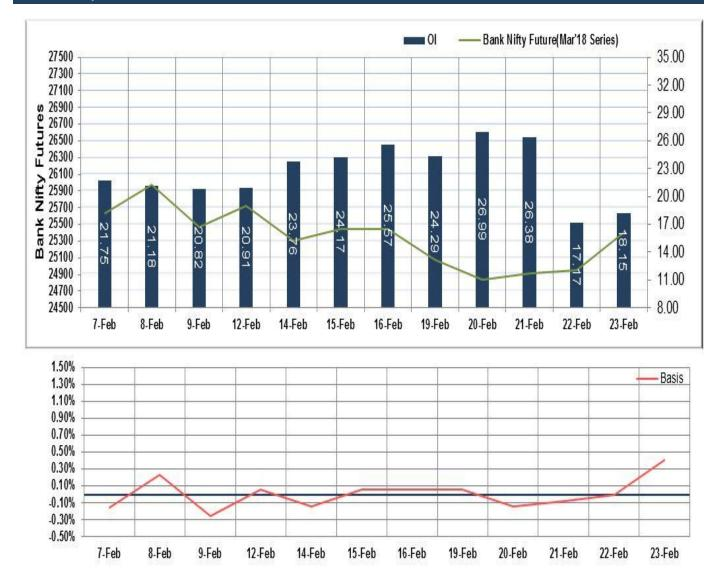


# Nifty Futures



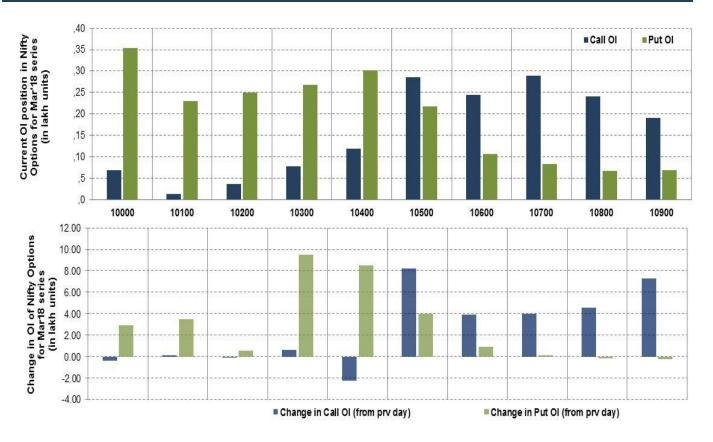


# Bank Nifty Futures





# Nifty Options



Note – Change in OI of Nifty Options refers to change from previous trading day Source-NSE, SIHL Derivatives Research (Institutional Equities)

- → Among Nifty calls 10,700 SP from the March month expiry was the most active call with an addition of 0.39 million in open interest.
- → Among Nifty puts, 10,000 SP from the March month expiry was the most active put with an addition of 0.29 million open interests.
- → The maximum OI outstanding for Calls was at 10,700 SP (2.90mn) and that for Puts was at 10,000 SP (3.54mn)



### Nifty Technical & Indices Levels



Nifty Cash prices have settled at 10491.05 up by 1.04% from its previous close. On the upper side it has resistance of 10550 and 10600 levels, while lower side it has support of 10450 and 10400 levels. Intraday traders should be cautious and take position accordingly.



Fresh Longs  Open Interest Price								
Script	Prev. OI	Cur. OI	% Chg. Ol	LTP	Price % Chg			
MINDTREE	1,647,600	2,406,000	46.03	811.30	8.83			
HEXAWARE	3,615,000	4,896,000	35.44	346.40	0.52			
FORTIS	49,336,000	60,203,500	22.03	161.05	9.04			
CUMMINSIND	411,000	494,400	20.29	825.00	0.52			
Short-Covering + Open Interest	Price							
Script	Prev. OI	Cur. OI	% Chg. Ol	LTP	Price % Chg			
KPIT	13,518,000	13,423,500	-0.70	207.50	2.37			
IDFC	171,771,600	170,187,600	-0.92	53.60	2.98			
RELINFRA	10,314,200	10,159,500	-1.50	457.20	3.22			
NATIONALUM	52,824,000	51,992,000	-1.58	68.00	3.74			
Fresh Shorts↑Open Interest↓ P	rice	· · · · · ·						
Script	Prev. OI	Cur. OI	% Chg. Ol	LTP	Price % Chg			
SIEMENS	723,000	835,500	15.56	1178.40	-1.91			
KAJARIACER	1,292,800	1,448,000	12.00	578.80	-0.04			
PVR	464,400	514,000	10.68	1375.05	-1.29			
ASIANPAINT	3,373,200	3,726,600	10.48	1109.05	-1.29			
Long Unwinding + Open Interest	↓Price	· · · · ·						
Script	Prev. OI	Cur. Ol	% Chg. Ol	LTP	Price % Chg			
-	-	-	-	-	-			
-	-	-	-	-	-			
-	-	-	-	-	-			
-	-	-	-	-	-			



#### Disclaimer:

The Information provided by SMS or in newsletter or in any document has been prepared by Shah Investor's Home Ltd (SIHL). The Information provided by SMS or in newsletter does not constitute an offer or solicitation for the purchase or sale of any financial instrument or as an official confirmation of any transaction. The information contained herein is from publicly available data or other sources believed to be reliable, but we do not represent that it is accurate or complete and it should not be relied on as such. SIHL or any of its affiliates/ group companies shall not be in any way responsible for any loss or damage that may arise to any person from any inadvertent error in the information contained in this report or SMS. This Information provided by SMS, reports or in newsletter is provided for assistance only and is not intended to be and must not alone be taken as the basis for an investment decision. The user assumes the entire risk of any use made of this information. Each recipient of this Information provided by SMS, report or in newsletter should make such investigation as it deems necessary to arrive at an independent evaluation of an investment in the securities of companies referred to in this information provided by SMS, report or in newsletter should make such investigation provided by SMS, report or in newsletter should make such investigation as it deems necessary to arrive at an independent evaluation of an involved), and should consult his own advisors to determine the merits and risks of such investment. The investment discussed or views expressed may not be suitable for all investors. This information is strictly confidential and is being furnished to you solely for your information.

The information should not be reproduced or redistributed or passed on directly or indirectly in any form to any other person or published, copied, in whole or in part, for any purpose. The information provided by report or SMS is not directed or intended for distribution to, or use by, any person or entity who is a citizen or resident of or located in any locality, state, country or other jurisdiction, where such distribution, publication, availability or use would be contrary to law, regulation or which would subject SIHL and affiliates/ group companies to any registration or licensing requirements within such jurisdiction. The distribution provided by SMS or in newsletter in certain jurisdictions may be restricted by law, and persons in whose possession this Information provided by SMS, report or in newsletter is as of the date of the issue date of report or the date on which SMS provided and there can be no assurance that future results or events will be consistent with this information. This information is subject to change without any prior notice. SIHL reserves the right to make modifications and alterations to this statement as may be required from time to time. However, SIHL is under no obligation to update or keep the information current.

Nevertheless, SIHL is committed to providing independent and transparent recommendation to its client and would be happy to provide any information in response to specific client queries. Neither SIHL nor any of its affiliates, group companies, directors, employees, agents or representatives shall be liable for any damages whether direct, indirect, special or consequential including lost revenue or lost profits that may arise from or in connection with the use of the information. Past performance is not necessarily a guide to future performance. The disclosures of interest statements incorporated in the Information provided by SMS, report or in newsletter are provided solely to enhance the transparency and should not be treated as endorsement of the views expressed in the report. The analyst for this report certifies that all of the views expressed in this report accurately reflect his or her personal views about the subject company or companies and its or their securities, and no part of his or her compensation was, is or will be, directly or indirectly related to specific recommendations or views expressed in this report.

#### About Us:

Shah Investor's Home Ltd (SIHL) is an ISO 9001:2008 Certified financial Services Company established in 1994 at Ahmadabad, Gujarat. Customer satisfaction is guaranteed through our diversified product portfolio, professional management and customer first attitude. SIHL was the first broking house in Gujarat with membership in National Securities Depository Ltd (NSDL) and was the first broking name providing services in NSE F&O in Ahmedabad. Today, SIHL ranks among the top most players in Gujarat in retail stock broking area with 45 branches, 350 franchisee across India and providing service to more than 1,25,000 clients.